

Ground Floor Plan Scale 1:100 Area:177.45m<sup>2</sup>

## LOCKWOOD DESIGN REFERENCE PLANS.

These plans can only be used by Licensed Lockwood Contractors and Lockwood Group staff. Specifications and details are indicative and do not account for project or site specific requirements or changes to relevant NZ Standard These plans are not suitable for Consent and are not to be reproduced.



Codemark Crtificate: GM-CM30044

The Lockwood 107mm exterior & 44mm interior walls & joinery (Lockwood wall system) are certfied to meet the provisions of the NZBC clauses as listed on the Certificate of Conformity

274.04 m2	Sheet:
1:100	
	1/18
Design and Build	
	1:100

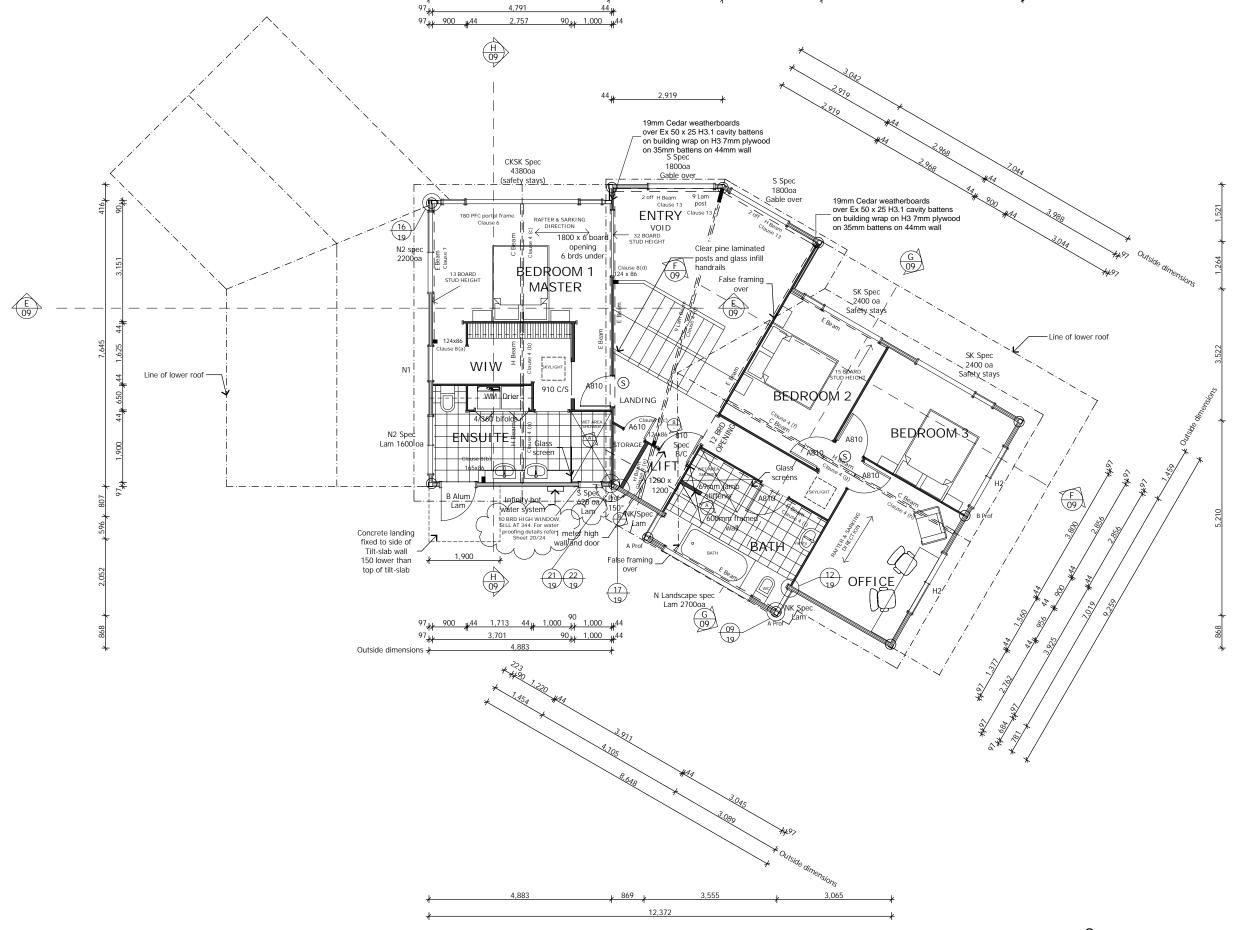
Drawing Type:

Ground Floor Plan

Job Number:

L13004

© All plans copyright Lockwood



First Floor Plan Scale 1:100 Area:96.59m<sup>2</sup>



Codemark Crtificate: GM-CM30044

The Lockwood 107mm exterior & 44mm interior walls & joinery (Lockwood wall system) are certfied to meet the provisions of the NZBC clauses as listed on the Certificate of Conformity

Floor Area:	274.04 m2	Sheet:
Scale:	1:100	
		2/18
House Type:	Design and Build	

Drawing Type:

First Floor Plan

© All plans copyright Lockwood

Job Number:

L13004

LOCKWOOD DESIGN REFERENCE PLANS.

These plans can only be used by Licensed Lockwood Contractors and Lockwood Group staff. Specifications and details are indicative and do not account for project or site specific requirements or changes to relevant NZ Standard These plans are not suitable for Consent and are not to be reproduced.



These plans can only be used by Licensed Lockwood Contractors and Lockwood Group staff.

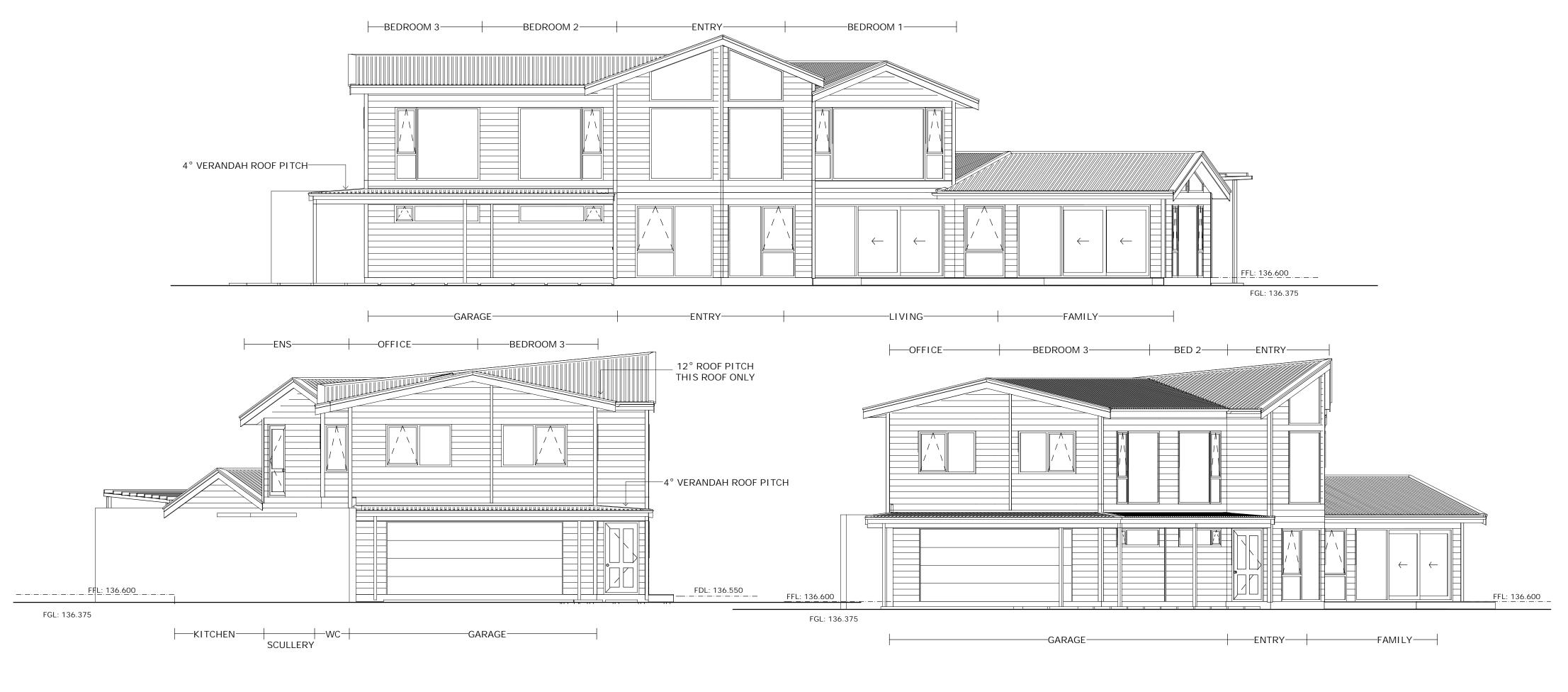
Specifications and details are indicative and do not account for project or

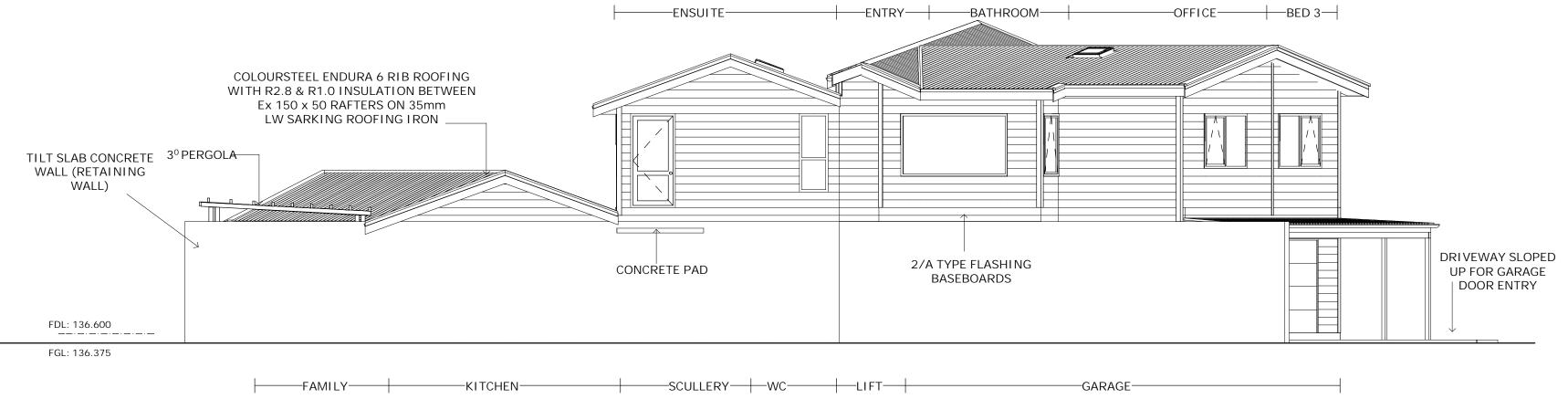
site specific requirements or changes to relevant NZ Standard

These plans are not suitable for Consent and are not to be reproduced.

L13004

© All plans copyright Lockwood





## LOCKWOOD DESIGN REFERENCE PLANS.

These plans can only be used by Licensed Lockwood Contractors and Lockwood Group staff.

Specifications and details are indicative and do not account for project or

site specific requirements or changes to relevant NZ Standard

These plans are not suitable for Consent and are not to be reproduced.



Codemark Crtificate: GM-CM30044

The Lockwood 107mm exterior & 44mm interior walls & joinery (Lockwood wall system) are certified to meet the provisions of the NZBC clauses as listed on the Certificate of Conformity

Floor Area:	274.04 m2	Sheet:
Scale:	1:75	
		6/18
House Type:	Design and Build	

Drawing Type:

Elevations

Job Number:

L13004

© All plans copyright Lockwood